## MITSUBISHI ELECTRIC RESEARCH LABORATORIES http://www.merl.com

# Effect of Transmission Parameters on Efficiency and Reliability of V2V Networks

Raymond Yim, Fei Ye, Sumit Roy, Philip Orlik

TR2010-111 December 2010

#### **Abstract**

Vehicle-to-vehicle communications is essential to create cooperative awareness amongst vehicles, improve roadway safety and roadway capacity, and reduce green house gas emissions. As vehicle density increases, the amount of cooperative awareness messages also increases, which in turn increases the amount of background interference in the wireless channel. Transmission under high degree of background interference reduces the reliability of the packet. Adjusting transmission parameters such as transmission power or backoff mechanism may reduce interference, but they also decrease efficiency of packet transmission. This paper quantifies the tradeoff between transmission efficiency and reliability, and shows how various transmission parameters affect overall system performance under different vehicle densities.

ITS World Congress 2010

This work may not be copied or reproduced in whole or in part for any commercial purpose. Permission to copy in whole or in part without payment of fee is granted for nonprofit educational and research purposes provided that all such whole or partial copies include the following: a notice that such copying is by permission of Mitsubishi Electric Research Laboratories, Inc.; an acknowledgment of the authors and individual contributions to the work; and all applicable portions of the copyright notice. Copying, reproduction, or republishing for any other purpose shall require a license with payment of fee to Mitsubishi Electric Research Laboratories, Inc. All rights reserved.



## **Effect of Transmission Parameters on Efficiency and**

### Reliability of V2V Networks

#### **Raymond Yim**

Mitsubishi Electric Research Labs 201 Broadway, Cambridge MA 02139, USA yim@merl.com

#### Fei Ye

University of Washington 445 EE/CSE Building, Seattle, WA 98195, USA fye@u.washington.edu

#### **Sumit Roy**

University of Washington M330 EE/CSE Building, Seattle, WA 98195, USA sroy@u.washington.edu

#### Philip Orlik

Mitsubishi Electric Research Labs 201 Broadway, Cambridge MA 02139, USA porlik@merl.com

#### **ABSTRACT**

Vehicle-to-vehicle communications is essential to create cooperative awareness amongst vehicles, improve roadway safety and roadway capacity, and reduce green house gas emissions. As vehicle density increases, the amount of cooperative awareness messages also increases, which in turns increases the amount of background interference in the wireless channel. Transmission under high degree of background interference reduces the reliability of the packet. Adjusting transmission parameters such as transmission power or backoff mechanism may reduce interference, but they also decrease efficiency of packet transmission. This paper quantifies the tradeoff between transmission efficiency and reliability, and shows how various transmission parameters affect overall system performance under different vehicle densities.

#### INTRODUCTION

Vehicular networking [1]-[9] is the key technology that will improve safety for road users and efficiency of transportation systems. Over the past few years, EU programs such as CVIS [10], SAFESPOT [11] and COOPERS [12] have demonstrated the importance of cooperative awareness in vehicle networks. Through driving simulator, it has been reported that appropriate in-vehicle warnings can prompt drivers to reduce vehicles speed by 10%, and

deviating only 5% of vehicles on a critical road segment is sufficient to keep traffic fluent and save energy [12]. The overall European ITS communication architecture has been published by COMeSafety. The C2C Communication Consortium [13] has been working closely with ETSI to create an open European industry standard [14] for V2V communications. Multiple ISO standards are created for Communications Access for Land Mobiles (CALM) [15] that specifies the architecture, management, networking, and air interface of vehicle networks. In particular, the M5 air interface in ISO-21218 is based on the IEEE 802.11p [16] and Wireless Access in Vehicle Environment (WAVE) P1609 [17] protocols.

To enable cooperative awareness, vehicles periodically send Cooperative Awareness Messages (CAMs) containing their positions, speeds, headings, accelerations and control status such as brake, steering angle, throttle position and exterior lights. Nearby vehicles that hear these messages may use them to reconstruct a local dynamic map of its surrounding, and generate alert messages as necessary to warn drivers of impending danger. architecture point of view, it is important to know the following performance metrics: (i) the amount of data that a vehicle can deliver to its neighbors in a given time, (ii) the number of nearby vehicles that receive a specific transmitted packet successfully, and (iii) the expected distance that a message travels in a single transmission. Although Time-Division -Multiple-Access (TDMA) is superior in term of predictable channel access delay and interference [9], its implementation in such a decentralized and dynamic V2V network is difficult. In this paper, we focus on the CSMA scheme adopted in the IEEE 802.11p MAC [16]. If a packet is transmitted in isolation, the aforementioned three metrics can be simultaneously optimized by increasing the packet transmission power. However, due to the decentralized nature of and the CSMA medium access used in V2V networks, an increase in transmission power also increases the amount of background interference. In fact, there is often a tradeoff between the various performance metrics depending on the overall strategy for communications

Figure 1 illustrates how various protocol parameters affect the broadcast efficiency and reliability of a vehicular network. In Figure 1a, due to limited transmission power, only vehicle B receives the packet transmitted by vehicle A successfully; vehicles C, D and E cannot receive the packet. In Figure 1b, when the transmission from vehicle A uses either a higher transmission power or a lower modulation format (hence, lower transmission rate), more vehicles (B, C and D) can decode the packet successfully. If packets are transmitted in isolations, it is possible to increase both broadcast efficiency and reliability by increasing transmit power of each packet transmission. However, as shown Figure 1c, when vehicles A and E transmit packets simultaneously, vehicles C and D can neither decode the packets from vehicle A nor that from vehicle E due to the interference. Here, competition from various nodes reduces reliability of transmission. A communication protocol needs to adjust the

probability that such simultaneous transmission event occurs. Specifically, reducing the probability of packet transmission at a given time will allow each transmitted packet to reach more nearby nodes (like in Figure 1b), but this also implies that each node needs to sacrifice its overall data transmission rate, which reduces the efficiency of the communication protocol. Finally, as vehicle density increases, the overall communication resource is shared amongst more vehicles, thus each vehicle must reduce its transmission probability, and the coverage of a given transmission may become smaller due to increased background interference level. However, due to increased density, the total number of vehicles that receive a specific transmission may be larger.

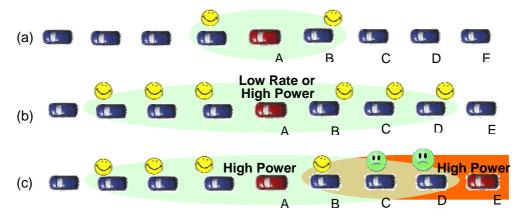


Figure 1 Efficiency and reliability of packet transmission due to interference.

The effect of transmission parameters in 802.11p vehicular networks have been considered in literatures. Different transmission power and packet generation rate are evaluated through simulation using several propagation models in [6]. Transmit power control is studied in [7]. Transmission data rate selection for V2V broadcasting is also investigated via extensive simulation in [20]. In this paper, we analyze the broadcast efficiency and reliability of a vehicular network, and examine how various communication parameters lead to tradeoff between these metrics. For broadcast efficiency, we consider the average data rate received by a node in both packets/sec and bits/sec. For broadcast reliability, we consider the average number of nodes that successfully receive a packet, and the average distance to which a packet is delivered. We show: (i) the performance of transmission from emergency vehicles that use higher transmission power; (ii) the effect of vehicle density on efficiency and reliability; and (iii) the tradeoff of efficiency and reliability as transmit power, transmission probability, and modulation scheme vary.

#### KEY ANALYTICAL RESULTS

We consider a vehicular network consisting of a number of packet generating nodes (vehicles) that broadcast information to their neighbors. We assume that the nodes always have packets waiting in their outgoing queues, and all packets have the same size of L bits. We perceive

that the nodes are present in a stretch of straight highway, and we omit lane information for simplicity. Hence, nodes are aligned in a one-dimensional linear space, modeled by a one-dimensional (1-D) homogeneous Poisson point process with mean  $\lambda$ .

The system has a single broadcast channel that is shared amongst all nodes. Before sending a packet, the node first senses whether the channel is free. If it is so, the node broadcasts a packet with probability c regardless of the actions of the other nodes in the system. When a node transmits a packet, it transmits the packet without interruption for  $T_{tx}$  seconds. If the node chooses to not transmit when a channel is free, it waits for  $T_{slot}$  seconds before it senses the channel again. Finally, if the channel is not free, the node attempts to decode the packet, and senses the channel again afterwards. This procedure is very similar to the p-persistent Carrier-Sense Multiple Access (CSMA) [18].

We assume that the wireless channels exhibit Rayleigh fading characteristics, and the path loss exponent is  $\alpha$ . The receiver has only single packet reception capability. For a given modulation and coding scheme, the packet received with power s can be decoded successfully if and only if its received SINR exceeds a modulation dependent threshold z (z>1).

#### PROBABILITY OF PACKET RECEPTION

To understand the impact of interference in V2V networks, we first analyze the probability that a node receives a specific (i.e. emergency) packet of transmission power  $p_1$  successfully when the source of the packet is d meters away, while other nodes transmit interfering packets with probability c at a transmission power  $p_0$ .

**Lemma 1:** Consider a 1-D wireless network with mean  $\lambda$ . Each node independently transmits an interfering packet with probability c. Then, the probability of successfully receiving the specific packet when the receiving node is distance d away from the source is

$$P(\operatorname{succ} | d) = \int_{0}^{\infty} P(\operatorname{succ} | s) g(s | d) ds, \qquad (1)$$

where P(succ|s) is the probability of successfully decoding a packet with received power s,

$$P(\operatorname{succ} \mid s) = \exp\left(-2\lambda c \int_{0}^{\infty} \exp\left(-p_{0}^{-1} x^{\alpha} \left(z^{-1} s - n_{0}\right)\right) dx\right), \ \forall s \ge z n_{0},$$
 (2)

And g(s|d) is the distribution of the received power from the source that is distance d away under Rayleigh fading,

$$g(s|d) = \frac{1}{p_1 d^{-\alpha}} \exp\left(-\frac{s}{p_1 d^{-\alpha}}\right), \ \forall s \ge 0.$$
 (3)

**Proof:** The derivation of (2) will appear in [19], and is omitted here for brevity. Eq. (1) directly follows from the total probability formula.

In Figure 2, we show the reception probability at a fixed distance (left) as well as the reception probability as a function of distance away from the specific source (right). We note that an increase in the transmit power of a specific packet can improve its reception probability if all other nodes maintain a fixed power. However, as shown in the left-side figure, quadrupling transmission power only improves reception probability of a node at 10 meters away by less than 5%. Figure 2 is important for understanding the dissemination of high priority information from emergency vehicles. For example, in IEEE 802.11p, emergency vehicles are allowed to broadcast emergency message at 43dBm, while all other vehicles have a transmission power limit of 33dBm. Note that, even at increased transmission power, the transmission range is limited.

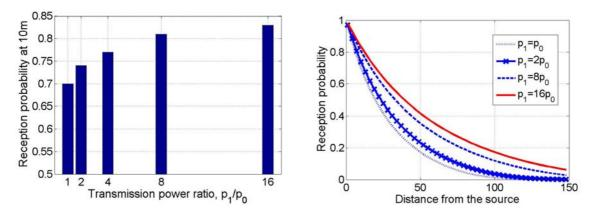


Figure 2 (left) Reception probability of a specific source at 10 m, and (right) Reception probability as a function of distance. The transmit power of background traffic is  $p_0 = 27$ dBm, the transmit power of the specific source is  $p_1$ , c=0.05,  $\lambda=0.25$  veh/m, BPSK.

#### **BROADCAST RELIABILITY**

We consider two metrics that measure the reliability of a packet transmission: (1) the expected distance away from the source at which vehicles successfully decode a packet, and (2) the expected number of vehicles that receive a broadcast successfully.

**Theorem 1**: The expected distance of vehicles receiving a packet successfully is

$$D = \frac{\int_{0}^{\infty} xP(\operatorname{succ} \mid x) dx}{\int_{0}^{\infty} P(\operatorname{succ} \mid x) dx},$$
(4)

and the expected number of vehicles that decode a packet successfully is

$$E[N] = \frac{1 - c}{cz^{1/\alpha}} \left( \frac{p_1}{p_0} \right)^{1/\alpha} \left( 1 - \exp\left( -2\lambda c \left( \frac{p_0}{n_0} \right)^{1/\alpha} \Gamma\left( 1 + \frac{1}{\alpha} \right) \right) \right), \tag{5}$$

where  $\Gamma(.)$  is the Gamma function.

**Proof**: It is easy to see that

$$D = E[\text{distance} \mid \text{successful reception}]$$

$$= \frac{E[\text{Reception location}]}{\Pr[\text{Successful reception}]}$$

$$= \lim_{M \to \infty} \frac{\int_0^M \frac{1}{M} x P(succ \mid x) dx}{\int_0^M \frac{1}{M} P(succ \mid x) dx},$$

where P(succ|x) is given by Lemma 1. The proof of (5) will appear in [19], and is omitted in this paper for brevity.

Figure 3 shows the broadcast reliability as a function of vehicle density. On the left, we see that, with all communication parameters fixed, the expected distance of a transmitted packet decreases as the density increases. This is due to the increased number of transmission – thus interference – in a given area. Higher vehicle density lowers the SINR of received packet at every receiver location, and thus decreases the range of transmission. Ironically, on the right-side figure, we see that the expected number of receiving vehicles increases monotonically as the density increases. This is because there are more neighbors (potential receivers) surrounding the source vehicle. During traffic jam (i.e., node density is high), the expected number of vehicles that decodes a packet successfully remains about the same regardless of the actual density. This fact is significant for network protocol design, as the number of next hop neighbor is constant during traffic jam.

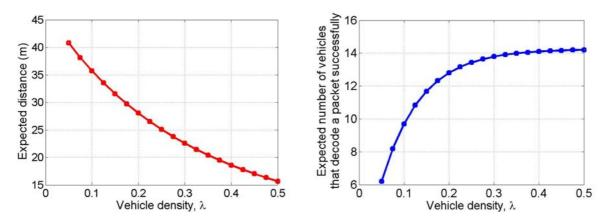


Figure 3 Broadcast reliability as a function of vehicle density: (left) the expected distance of a vehicle receiving a packet successfully and (right) the expected number of vehicles that decode a packet successfully. Transmit power  $p_1=p_0=27$  dBm, c=0.05, BPSK.

#### **BROADCAST EFFICIENCY**

We use the expected number of packets and bits that a vehicle successfully receives in unit duration to measure the broadcast efficiency. Here, we assume that every node transmits packets at the same power  $p_0$ , and the time at which the nodes in the network perform carrier sensing is synchronized, we have the following result:

**Theorem 2**: The broadcast efficiency in packets per second of a 1-D broadcast wireless network is

$$U(c,\lambda,p_{0},L) = \frac{(1-c)z^{-1/\alpha} \left(1 - \exp\left(-2\lambda c \left(p_{0}/n_{0}\right)^{1/\alpha} \Gamma\left(1 + 1/\alpha\right)\right)\right)}{T_{tx} - \left(T_{tx} - T_{slot}\right) \left(1 - c\right)^{2\lambda \left(p_{0}/p_{es}\right)^{1/\alpha}}}$$
(pkts/sec), (6)

and the expected data rate in bits per second that a node receives any packets successfully is

$$R_{\text{recv}} = U(c, \lambda, p_0, L)L$$
 (bits/sec),

where L is the fixed payload size in bits,  $T_{\rm slot}$  is the slot duration defined in IEEE 802.11p,  $T_{\rm tx}$  is the duration needed to transmit a packet, and  $p_{\rm cs}$  is the physical carrier sense threshold.

**Proof**: The detail proof for (6) will appear in [19], and is omitted in this paper for brevity.

Figure 4 shows the broadcast efficiency as a function of vehicle density. We see that, as functions of density, both efficiency metrics follow a similar pattern when the packet size is fixed. We will explore details about the relationship between efficiency and reliability under various protocol parameters in the next section.

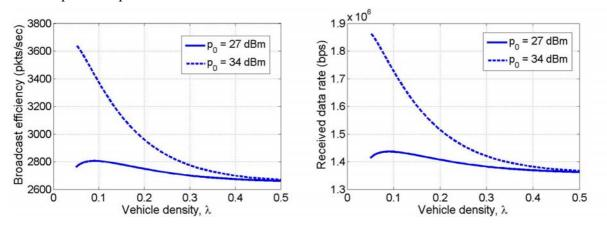


Figure 4 Broadcast efficiency vs. vehicle density: (left) the expected number of packets that a node can receive in unit time, and (right) received data rate. c=0.05, L=512 bits, BPSK.

#### EFFECT OF VARYING PROTOCOL PARAMETERS

In this section, we fix the vehicle density to one of these three scenarios: rural ( $\lambda$ =0.1 veh/m), city ( $\lambda$ =0.25 veh/m) and traffic jam ( $\lambda$ =0.5 veh/m). We examine how various protocol parameters affect broadcast efficiency and reliability. In this section, we assume that each vehicle broadcasts fixed length packet using identical transmit power.

#### TRANSMISSION POWER

In Figure 5, we show the tradeoff of broadcast efficiency and reliability as the transmit power

 $p_0$  changes from 0 dBm to 37 dBm. In Figure 5, the left-most point of each line segment corresponds to the lowest transmit power. As transmit power increases, both the expected number of vehicles that decodes a packet successfully (left x-axis) and the expected distance (right x-axis) increases. In rural and city scenarios, increasing power first has positive effect on broadcast efficiency; however, further increase in transmit power reduces the efficiency. This suggests that a power control strategy is important for low to medium density scenarios. Finally, in traffic jam (extremely dense) scenario, increasing power only decreases broadcast efficiency, even though the transmission reliability improves as power increases. Hence, any protocol would need to tradeoff the amount of data a node in the network can receive in unit time, and the amount of nodes that can receive a specific transmission.

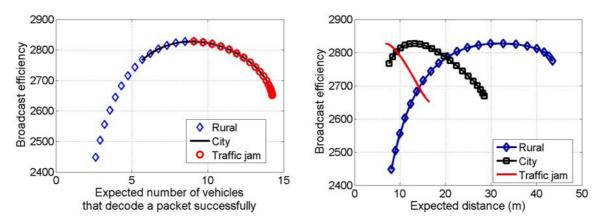


Figure 5 Tradeoff of broadcast efficiency and reliability due to transmission power: (left) broadcast efficiency vs. the expected number of vehicles that decode a packet successfully, and (right) broadcast efficiency vs. the expected distance. c=0.05, L=512, BPSK.

Another observation we can make is that when all vehicles are broadcasting using the same power, and all other transmission parameters are fixed, the same efficiency and reliability (expected number of receivers) can be obtained when we set

$$p_0^{1/\alpha} \propto \frac{1}{\lambda},$$

where  $\infty$  signifies proportionality. This result can be readily seen by the fact that  $\lambda p_0^{1/\alpha}$  always appears together in (5) and (6), and is verified by Figure 5 (left).

#### TRANSMISSION PROBABILITY

Figure 6 shows the tradeoff of efficiency and reliability as the transmission probability c varies. As c increases, each node has higher probability of transmitting a packet, which increases the background interference. Hence, the maximum reliability is reached when c is close to zero (point A in the left-side figure, point D in the right-side figure). However, this comes at the expense of broadcast efficiency, as almost all nodes refrain from transmitting. As

c increases, the broadcast efficiency first increases due to an increase in transmission rate; but it eventually decrease again due to excessive interference. The optimal broadcast efficiency is characterized fully in [4] and [19]. The broadcast reliability decreases monotonically as c - hence the interference level - increases. As one can see from the left-side figure, the maximum efficiencies of three scenarios are very close. However, the expected number of receivers depends considerably on density. When reliability is measured in terms of the expected distance as in the right-side figure, one can carefully tune parameter c in different scenarios to approach a same point (point E) on the efficiency-reliability plane. Any internal point can be achieved through time-sharing strategy. For p-persistent CSMA protocol, a system should operates on the line segment connecting points A and B.

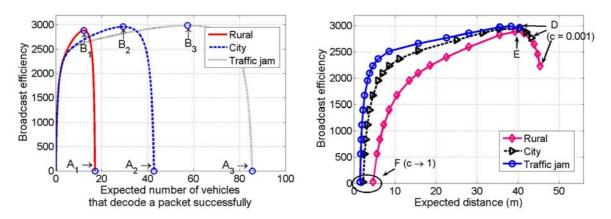


Figure 6 Tradeoff of broadcast efficiency and reliability due to transmission probability: (left) broadcast efficiency vs. expected number of vehicles that decode a packet successfully, and (right) broadcast efficiency vs. expected distance.  $p_0$ =27 dBm, L=512 bits, BPSK.

#### **MODULATION SCHEME**

Figure 7 shows the inter-relationship between efficiency and reliability as modulation scheme varies. Different modulations in IEEE 802.11p offer different data rates, however, the SINRs required to successfully decode a packet in different modulation are also different. Higher data rate comes at the cost of higher SINR requirement. In **Table 1**, we summarize various aspects of the four modulations we used in this subsection. In the full buffer model, each node always has packets waiting in its outgoing queue. The packet length is fixed, so that the transmission time of a packet is approximately inversely proportional to its data rate. In Figure 7, we observe that lower data rate is more reliable. However, highest efficiency is achieved when transmission rate is set at 6Mbps (QPSK).

Modulation	Coded bits per	Coded bits per	Coding	Data bits per	Data rate for	Capture
	sub-carrier	OFDM symbol	rate	OFDM symbol	10MHz channel	threshold
BPSK	1	48	1/2	24	3 Mbps	5 dB
QPSK	2	96	1/2	48	6 Mbps	8 dB
QAM-16	4	192	1/2	96	12 Mbps	15 dB
QAM-64	6	288	2/3	192	24 Mbps	25 dB

**Table 1 IEEE 802.11p Modulations** 

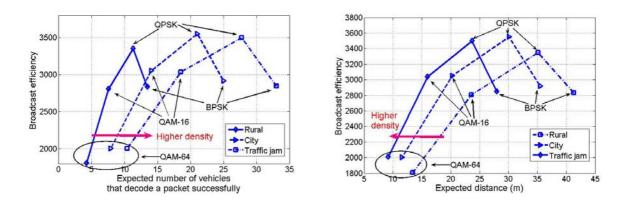


Figure 7 Tradeoff of broadcast efficiency and reliability due to modulation scheme. c=0.05,  $p_0$ =27 dBm, L=512 bits.

We summarize the effect of the various parameter changes to the system efficiency and reliability below in **Table 2**.

Increasing	Broadcast Efficiency			Broadcast Reliability		
System				Number of receiving	Expected transmission	
Parameters				nodes per transmission	distance	
Density λ	Increase	first,	then	Increase	Decrease	
	decrease					
Transmission	Increase	first,	then	Increase	Increase	
Power $p_0$	decrease					
Transmission	Increase	first,	then	Decrease	Decrease	
Probability c	decrease					
Modulation	Increase	first,	then	Decrease	Decrease	
Symbol size	decrease					

Table 2 Summary of the effect of systems parameters to efficiency and reliability

#### CONCLUSIONS

Broadcasting cooperative awareness messages by all vehicles is the basis for various safety and non-safety related applications in vehicular networks. We quantify the effect of various transmission parameter changes to the broadcast efficiency and reliability of such messages in presence of background interference. We show the following fundamental results: (i) the quantified effects of raising transmit power for one specific emergency packet; (ii) with all other parameters fixed, as density increases, the expected number of vehicles that receives a specific packet increases; however, the expected distance of a receiving vehicle decreases; (iii) the tradeoff of efficiency and reliability as transmit power, transmission probability and modulation scheme vary separately. These investigations provide guidelines for vehicular network system optimization.

#### REFERENCES

- [1] J. Zhu and S. Roy, "MAC for dedicated short range communications in intelligent transport system," *IEEE Communication Magazine*, vol. 41, no. 12, pp. 60–67, 2003.
- [2] H. Hartenstein, and K.P. Laberteaux, "A tutorial survey on vehicular ad hoc networks," *IEEE Communications Magazine*, vol. 46, no. 6, pp. 164–171, 2008.
- [3] F. Li and Y. Wang, "Routing in vehicular ad hoc networks: a survey," *IEEE Veh. Technol. Mag.*, vol. 2, no. 2, pp. 12–22, June 2007.
- [4] F. Ye, R. Yim, J. Zhang and S. Roy, "Congestion control to achieve optimal broadcast efficiency in VANETs," in *Proc. of IEEE Int. Conf. on Commun. (ICC)*, May 2010.
- [5] F. Ye, R. Yim, J. Guo, J. Zhang and S. Roy, "Prioritized Broadcast Contention Control in VANET," in *Proc. of IEEE Int. Conf. on Commun. (ICC)*, May 2010.
- [6] M. Torrent-Moreno, S. Corroy, F. Schmidt-Eisenlohr, and H. Hartenstein, "IEEE 802.11-based one-hop broadcast communications: understanding transmission success and failure under different radio propagation environments," in *Proc. of the 9th ACM MSWiM*, 2006.
- [7] M. Torrent-Moreno, P. Santi, and H. Hartenstein, "Distributed fair transmit power adjustment for vehicular ad hoc networks," in *Proc. of the 3rd IEEE SECON*, 2006.
- [8] R. Yim, J. Guo, P. Orlik, and J. Zhang, "Received power-based prioritized rebroadcasting for V2V safety message dissemination," in *Proc. of Int. Transport. Sys. World Congr.*, Sept. 2009.
- [9] K. Bilstrup, E. Uhlemann, E.G. Strom, and U. Bilstrup, "On the ability of the 802.11 p MAC method and STDMA to support real-time vehicle-to-vehicle communication," in EURASIP J. on Wireless Communications and Networking, 2009.
- [10] The CVIS Project. http://www.cvisproject.org/.
- [11] The SAFESPOT Project. http://www.safespot-eu.org/.
- [12] The COOPERS Project. http://www.coopers-ip.eu/.
- [13] The Car to Car consortium. http://www.car-to-car.org/.
- [14] ETSI Standard, "Intelligent Transportation Systems (ITS); European profile standard for physical

- [15] ISO Standard, "Intelligent transport system Communications access for land mobiles (CALM) CALM M5," ISO/DIS 21215 Draft, April 2009.
- [16] IEEE 802.11 Amendment 7: Wireless Access in Vehicular Environments, IEEE P802.11p/D5.01, January 2009.
- [17] IEEE Std 1609, IEEE Trial-Use Standard for Wireless Access in Vehicular Environments (WAVE).
- [18] L. Kleinrock and F. Tobagi, "Packet switching in radio channels: Part I-carrier sense multiple-access modes and their throughput-delay characteristics," *IEEE Trans. on Communications*, vol. 23, no. 12, pp. 1400–1416, 1975.
- [19] F. Ye, R. Yim, S. Roy, J. Zhang, "Efficiency and reliability of one-hop broadcasting in vehicular ad hoc networks," to appear in *IEEE J. of Selected Areas in Communications Special Issue on Vehicular Communications and Networks*.
- [20] D. Jiang, Q. Chen, L. Delgrossi, "Optimal data rate selection for vehicle safety communications", in *Proc. of the 5th ACM VANET workshop*, 2008.