MITSUBISHI ELECTRIC RESEARCH LABORATORIES http://www.merl.com

Unsupervised Mining of Statistical Temporal Structures in Video

Lexing Xie, Shih-Fu Chang, Ajay Divakaran, Huifang Sun

TR2003-132 January 2003

Abstract

In this paper, we present algorithms for unsupervised mining of structures in video using multiscale statistical models. Video structure are repetitive segments in a video stream with consistent statistical characteristics. Such structures can often be interpreted in relation to distinctive semantics, particularly in structured domains like sports. While much work in the literature explores the link between the observations and the semantics using supervised learning, we propose unsupervised structure mining algorithms that aim at alleviating the burden of labelling and training, as well as providing a scalable solution for generalizing video indexing techniques to heterogeneous content collections such as surveillance and consumer videos. Existing unsupervised video structuring works primarily use clustering techniques, while the rich statistical characteristics in the temporal dimension at different granularity remain unexplored. Authomatically identifying structures from an unknown domain poses significant challenges when domain knowledge is not explicitly present to assist algorithm design, model selection, and feature selection. In this work, we model multi-level statistical structures with hierarchical hidden Markov models based on a multi-level Markov dependency assumption. The parameters of the model are efficiently estimated using the EM algorithm, we have also developed a model structure learning algorithm that uses stochastic sampling techniques to find the optimal model structure, and a feature selection algorithm that automatically finds compact relevant feature sets using hybrid wrappeer-filter methods. When tested on sports videos, the unsupervised learning scheme achieves very promising results: (1) The automatically selected feature set for soccer and baseball vides matches the ones that are manually selected with domain knowledge, (2) The system automatically discovers high-level structures that matches the semantic events in the video, (3) The system achieves even slightly better accuracy in detecting semantic events in unlabelled soccer videos than a competing supervised approach designed and trained with domain knowledge.

Video Mining

MERL-TR-TR2003-132 January 2003

This work may not be copied or reproduced in whole or in part for any commercial purpose. Permission to copy in whole or in part without payment of fee is granted for nonprofit educational and research purposes provided that all such whole or partial copies include the following: a notice that such copying is by permission of Mitsubishi Electric Research Laboratories, Inc.; an acknowledgment of the authors and individual contributions to the work; and all applicable portions of the copyright notice. Copying, reproduction, or republishing for any other purpose shall require a license with payment of fee to Mitsubishi Electric Research Laboratories, Inc. All rights reserved.

Copyright © Mitsubishi Electric Research Laboratories, Inc., 2003 201 Broadway, Cambridge, Massachusetts 02139



MITSUBISHI ELECTRIC RESEARCH LABORATORIES http://www.merl.com

Unsupervised Mining of Statistical Temporal Structures in Video

Lexing Xie* Shih-Fu Chang[†] Ajay Divakaran Huifang Sun

TR-2003-132 January 2003

Abstract

In this paper, we present algorithms for unsupervised mining of structures in video using multiscale statistical models. Video structure are repetitive segments in a video stream with consistent statistical characteristics. Such structures can often be interpreted in relation to distinctive semantics, particularly in structured domains like sports. While much work in the literature explores the link between the observations and the semantics using supervised learning, we propose unsupervised structure mining algorithms that aim at alleviating the burden of labelling and training, as well as providing a scalable solution for generalizing video indexing techniques to heterogeneous content collections such as surveillance and consumer videos. Existing unsupervised video structuring works primarily use clustering techniques, while the rich statistical characteristics in the temporal dimension at different granularity remain unexplored. Automatically identifying structures from an unknown domain poses significant challenges when domain knowledge is not explicitly present to assist algorithm design, model selection, and feature selection. In this work, we model multi-level statistical structures with hierarchical hidden Markov models based on a multi-level Markov dependency assumption. The parameters of the model are efficiently estimated using the EM algorithm, we have also developed a model structure learning algorithm that uses stochastic sampling techniques to find the optimal model structure, and a feature selection algorithm that automatically finds compact relevant feature sets using hybrid wrapper-filter methods. When tested on sports videos, the unsupervised learning scheme achieves very promising results: (1) The automatically selected feature set for soccer and baseball videos matches the ones that are manually selected with domain knowledge, (2) The system automatically discovers high-level structures that matches the semantic events in the video, (3) The system achieves even slightly better accuracy in detecting semantic events in unlabelled soccer videos than a competing supervised approach designed and trained with domain knowledge.

This work may not be copied or reproduced in whole or in part for any commercial purpose. Permission to copy in whole or in part without payment of fee is granted for nonprofit educational and research purposes provided that all such whole or partial copies include the following: a notice that such copying is by permission of Mitsubishi Electric Research Laboratories, Inc.; an acknowledgment of the authors and individual contributions to the work; and all applicable portions of the copyright notice. Copying, reproduction, or republishing for any other purpose shall require a license with payment of fee to Mitsubishi Electric Research Laboratories, Inc. All rights reserved.

MERL-TR-2003-132 January 2003

^{*} Columbia University
† Columbia University



Chapter 1

UNSUPERVISED MINING OF STATISTICAL TEMPORAL STRUCTURES IN VIDEO

Lexing Xie, Shih-Fu Chang

Department of Electrical Engineering, Columbia University, New York, NY

{xlx,sfchang}@ee.columbia.edu

Ajay Divakaran, Huifang Sun Mitsubishi Electric Research Labs, Cambridge, MA {ajayd,hsun}@merl.com

Abstract

In this paper, we present algorithms for unsupervised mining of structures in video using multi-scale statistical models. Video structure are repetitive segments in a video stream with consistent statistical characteristics. Such structures can often be interpreted in relation to distinctive semantics, particularly in structured domains like sports. While much work in the literature explores the link between the observations and the semantics using supervised learning, we propose unsupervised structure mining algorithms that aim at alleviating the burden of labelling and training, as well as providing a scalable solution for generalizing video indexing techniques to heterogeneous content collections such as surveillance and consumer videos. Existing unsupervised video structuring works primarily use clustering techniques, while the rich statistical characteristics in the temporal dimension at different granularity remain unexplored. Automatically identifying structures from an unknown domain poses significant challenges when domain knowledge is not explicitly present to assist algorithm design, model selection, and feature selection. In this work, we model multi-level statistical structures with hierarchical hidden Markov models based on a multi-level Markov dependency assumption. The parameters of the model are efficiently estimated using the EM algorithm, we have also developed a model structure learning algorithm that uses stochastic sampling techniques to find the optimal model structure, and a feature selection algorithm that automatically finds compact relevant feature sets using hybrid wrapper-filter methods. When tested on sports videos, the unsupervised learning scheme achieves very promising results: (1) The automatically selected feature set for soccer and baseball videos matches the ones that are manually selected with domain knowledge, (2) The system automatically discovers high-level structures that matches the semantic events in the video, (3) The system achieves even slightly better accuracy in detecting semantic events in unlabelled soccer videos than a competing supervised approach designed and trained with domain knowledge.

Keywords: multimedia mining, structure discovery, unsupervised learning, video indexing, statistical learning, model selection, feature selection, hierarchical hidden Markov model, hidden Markov model, MCMC

1. Introduction

In this paper, we present algorithms for jointly discovering statistical structures, using the appropriate model complexity, and finding informative low-level features from video in an unsupervised setting. These techniques addresses the challenges of automatically mining salient structures and patterns that exist in video streams from many practical domains. Effective solutions to video indexing require detection and recognition of structure and event in the video, where structure represents the syntactic level composition of the video content, and event represents the occurrences of certain semantic concepts. In specific domains, high-level syntactic structures may correspond well to distinctive semantic events. Our focus is on temporal structures, which is defined as the repetitive segments in a time sequence that possess consistent deterministic or statistical characteristics. This definition is general to various domains, and it is applicable at multiple levels of abstraction. At the lowest level for example, structure can be the frequent triples of symbols in a DNA sequence, or the repeating color schemes in a video; at the mid-level, the seasonal trends in web traffics, or the canonical camera movements in films; and at a higher level, the genetic functional regions in DNA sequences, or the game-specific temporal state transitions in sports video. Automatic detection of structures will help locate semantic events from low-level observations, and facilitate summarization and navigation of the content.

1.1 The structure discovery problem

The problem of identifying structure consists of two parts: finding a description of the structure (a.k.a the model), and locating segments that matches the description. There are many successful cases where these two tasks are performed in separate steps. The former is usually referred to as training, while the latter, classification or segmentation. Among various possible models, hidden Markov model (HMM) [Rabiner, 1989] is a discrete state-space stochastic model with efficient learning algorithms that works well for temporally correlated data streams. HMM has been successfully applied to many different domains such as speech recognition, handwriting recognition, motion analysis, or genome sequence analysis. For video analysis in particular, different genres in TV programs have been distinguished with HMMs trained for each genre in [Wang et al., 2000], and the high-level structure of soccer games (e.g. play versus break) was also delineated with a pool of HMMs trained for each category in [Xie et al., 2002b].

The structure detection methods above falls in the conventional category of supervised learning - the algorithm designers manually identify important structures, collect labelled data for training, and apply supervised learning tools to learn the classifiers. This methodology works for domain-specific problems at a small scale, yet it cannot be readily extended to diverse new domains at a large scale. In this paper, we propose a new paradigm that uses fully unsupervised statistical techniques and aims at automatic discovery of salient structures and simultaneously recognizing such structures in unlabelled data without prior domain knowledge. Domain knowledge, if available, can be used to assign semantic meanings to the discovered structures in a post-processing stage. Although unsupervised clustering techniques date back to several decades ago [Jain et al., 1999], most of the data sets were treated as independent samples, while the temporal correlation between samples were largely unexplored. Classical time series analysis techniques have been widely used in many domains such as financial data and web stat analysis [Iyengar et al., 1999], where the problem of identifying seasonality reduces to the problem of parameter estimation with a known order ARMA model, where the order is determined with prior statistical tests. Yet this model does not readily adapt to domains with dynamically changing model characteristics, as is often the case with video. New statistical methods such as Monte Carlo sampling have also appeared in genome sequence analysis [Lawrence et al., 1993], where unknown short motifs were recovered by finding the best alignment among all protein sequences using Gibbs sampling techniques on a multinomial model, yet independence among amino acids in adjacent positions is still assumed. Only a few instances have been explored for video. Clustering techniques are used on the key frames of shots [Yeung and Yeo, 1996] or the principal components of color histogram of image frames [Sahouria and Zakhor, 1999, to detect the story units or scenes in the video, yet the temporal dependency of the video was not fully explored. In the independent work in [Clarkson and Pentland, 1999; Naphade and Huang,

2002], several left-to-right HMMs were concatenated to identify temporally evolving events in ambulatory videos captured by wearable devices or in films. In the former, the resulting clusters correspond to different locations such as the lab or a restaurant; while in the latter, some of which correspond to recurrent events such as explosion.

Unsupervised learning of statistical structures also involve automatic selection of features extracted from the audio-visual stream. The computational front end in many real-world scenarios extracts a large pool of observations (i.e. features) from the stream, and at the absence of expert knowledge, picking a subset of relevant and compact features becomes a bottleneck. Automatically identifying informative features, if done, will improve both the learning quality and computation efficiency. Prior work in feature selection for supervised learning mainly divides into filter and wrapper methods according to whether or not the classifier is in-the-loop [Koller and Sahami, 1996]. Many existing work address the supervised learning scenario, and evaluate the fitness of a feature with regard to its information gain against training labels (filter) or the quality of learned classifiers (wrapper). For unsupervised learning on spatial data (i.e. assume temporally adjacent samples are independent), [Xing and Karp, 2001] developed a method that iterated between cluster assignment and filter/wrapper methods under the scenario when the number of clusters is known; [Dy and Brodley, 2000] used scatter separability and maximum likelihood (ML) criteria to evaluate fitness of features. To the best of our knowledge, no prior work has been reported for our particular problem of interest: unsupervised learning on temporally dependent sequences with an unknown cluster size.

1.2 Characteristics of Video Structure

Our main attention in this paper is on the particular domain of video (i.e. audio-visual streams), where the structures have the following properties from our observations: (1) Video structure is in a discrete state-space, since we humans understand video in terms of concepts, and we assume there exist a small set of concepts in a given domain; (2) The features, i.e. observations from data are stochastic. As segments of video seldom have exactly the same raw features even if they are conceptually similar; (3) The sequence is highly correlated in time, since the videos are sampled in a rate much higher than that of the changes in the scene.

In this paper, several terms are used without explicit distinction in referring to the *video structures* despite the differences in their original meanings: by *structure* we emphasize the statistical characteristics in raw features. Given specific domains, such statistic structures often

correspond to *events*, which represent occurrences of objects, or changes of the objects or the current scene.

In particular, we will focus on *dense* structures in this paper. By *dense* we refer to the cases where constituent structures can be modelled as a common parametric class, and representing their alternation would be sufficient for describing the whole data stream. In this case, there is no need for an explicit *background* class, which may or may not be of the same parametric form, to delineate *sparse* events from the majority of the background.

Based on the observations above, we model stochastic observations in a temporally correlated discrete state space and adopt a few weak assumptions to facilitate efficient computation. We assume that within each *event*, states are discrete and Markov, and observations are associated with states under a fixed parametric form, usually Gaussian. Such assumptions are justified based on the satisfactory results from the previous works using supervised HMM to classify video events or genre [Wang et al., 2000; Xie et al., 2002b]. We also model the transitions of events as a Markov chain at a higher level, this simplification will enable efficient computation at a minor cost of modelling power.

1.3 Our approach

In this paper, we model the temporal dependencies in video and the generic structure of events in a unified statistical framework. Adopting the multi-level Markov dependency assumptions above for computational efficiency in modelling temporally structures, we model the recurring events in each video as HMMs, and the higher-level transitions between these events as another level of Markov chain. This hierarchy of HMMs forms a Hierarchical Hidden Markov Model(HHMM), its hidden state inference and parameter estimation can be efficiently learned in O(T) using the expectation-maximization (EM) algorithm. This framework is general in that it is scalable to events of different complexity; yet it is also flexible in that prior domain knowledge can be incorporated in terms of state connectivity, number of levels of Markov chains, and the time scale of the states.

We have also developed algorithms to address model selection and feature selection problems that are necessary in unsupervised settings when domain knowledge is not used. Bayesian learning techniques are used to learn the model complexity automatically, where the search over model space is done with reverse-jump Markov chain Monte Carlo, and Bayesian Information Criteria (BIC) is used as model posterior. We use an iterative filter-wrapper methods for feature selection, where the wrap-

per step partitions the feature pool into consistent groups that agrees with each other with mutual information gain criteria, and the filter step eliminates redundant dimensions in each group by finding an approximate Markov blanket, and finally the resulting groups are ranked with modified BIC with respect to their *a posteriori* fitness. The approach is elegant in that maximum likelihood parameter estimation, model and feature selection, structure decoding, and content segmentation are done in a single unified process.

Evaluation on real video data showed very promising results. We tested the algorithm on multiple sports videos, and our unsupervised approach automatically discovers the high-level structures, namely, plays and breaks in soccer and baseball. The feature selection method also automatically discovered a compact relevant feature set, which matched the features manually selected using domain knowledge. The new unsupervised method discovers the statistical descriptions of high-level structure from unlabelled video, yet it achieves even slightly higher accuracy(75.7% and 75.2% for unsupervised vs. 75.0% for supervised, section 6.1) when compared to our previous results using supervised classification with domain knowledge and similar HMM models. We have also compared the proposed HHMM model with left-to-right models with single entry/exit states as in [Clarkson and Pentland, 1999; Naphade and Huang, 2002, and the average accuracy of the HHMM is 2.3% better than that of the constrained models. We can see from this result that the additional hierarchical structure imposed by HHMM over a more constrained model introduces more modelling power on our test domain.

The rest of this chapter is organized as follows: section 2 presents the structure and semantics of the HHMM model; section 3 presents the inference and parameter learning algorithms for HHMM; section 4 presents algorithms for learning HHMM structure; section 5 presents our feature selection algorithm for unsupervised learning over temporal sequences; section 6 evaluates the results of learning with HHMM on sports video data; section 7 summarizes the work and discusses open issues.

2. Hierarchical hidden Markov models

Based on the two-level Markov setup described above, we use two-level hierarchical hidden Markov model to model structures in video. In this model, the higher-level structure elements usually correspond to semantic events, while the lower-level states represents variations that can occur within the same event, and these lower-level states in turn produce the observations, i.e., measurements taken from the raw video,

with mixture-of-Gaussian distribution. Note the HHMM model is a special case of Dynamic Bayesian Networks (DBN), also note the model can be easily extended to more than two levels, and feature distribution is not constrained to mixture-of-Gaussians. In the sections that follow, we will present algorithms that address the inference, parameter learning, and structure learning problems for general *D*-level HHMMs.

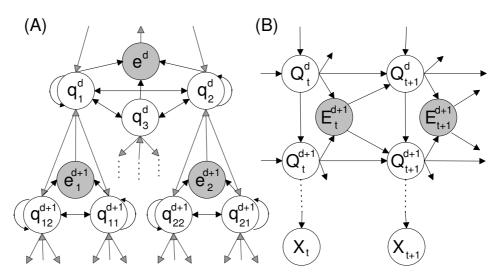


Figure 1.1. Graphical HHMM representation at level d and d+1 (A)Tree-structured representation; (B)DBN representations, with observations X_t drawn at the bottom. Uppercase letters denote the states as random variables in time t, lowercase letters denote the state-space of HHMM, i.e., values these random variables can take in any time slice. Shaded nodes are auxiliary exit nodes that turn on the transition at a higher level - a state at level d is not allowed to change unless the exiting states in the levels below are $on \ E^{d+1} = 1$.

2.1 Structure of HHMM

Hierarchical hidden Markov model was first introduced in [Fine et al., 1998] as a natural generalization to HMM with hierarchical control structure. As shown in Figure 1.1(A), every higher-level state symbol corresponds to a stream of symbols produced by a lower-level sub-HMM; a transition at the high level model is invoked only when the lower-level model enters an exit state (shaded nodes in Figure 1.1(A)); observations are only produced at the lowest level states.

This bottom-up structure is general in that it includes several other hierarchical schemes as special cases. Examples include the stacking of left-right HMMs [Clarkson and Pentland, 1999; Naphade and Huang, 2002], where across-level transitions can only happen at the first or the

last state of a lower-level model; or the discrete counterpart of the jump Markov model [Doucet and Andrieu, 2001] with top-down(rather than bottom-up) control structure; where the level-transition probabilities are identical for each state that belongs to the same *parent* state at a higher level.

Prior applications of HHMM falls into three categories: (1) Supervised learning where manually segmented training data is available, hence each sub-HMM is learned separately on the segmented sub-sequences, and cross-level transitions are learned using the transition statistics across the subsequences. Examples include extron/intron recognition in DNA sequences [Hu et al., 2000], action recognition [Ivanov and Bobick, 2000], and more examples summarized in [Murphy, 2001] falls into this category. (2) Unsupervised learning, where segmented data at any level are not available for training, and parameters of different levels are jointly learned; (3) A mixture of the above, where the state labels at the high level are given (with or without sub-model boundary), yet parameters still needs to be estimated across several levels. Few instances of (2) can be found in the literature, while examples of (3), as a combination of (1) and (2), abound: the celebrated application of speech recognition systems with word-level annotation [The HTK Team, 2000], text parsing and handwriting recognition [Fine et al., 1998].

2.2 The Complexity of Inferencing and Learning with HHMM

Fine et. al. have shown that multi-level hidden state inference with HHMM can be done in $O(T^3)$ by looping over all possible lengths of subsequences generated by each Markov model at each level, where T is the sequence length [Fine et al., 1998]. This algorithm is not optimal, however, an O(T) algorithm has later been shown in [Murphy and Paskin, 2001] with an equivalent DBN representation by unrolling the multi-level states in time (Figure 1.1(B)). In this DBN representation, the hidden states Q_t^d at each level $d=1,\ldots D$, the observation sequence X_t , and the auxiliary level-exiting variables E_t^d completely specifies the state of the model at time t. Note E_t^d can be turned on only if all lower levels of $E_T^{d+1:D}$ are on. The inference scheme used in [Murphy and Paskin, 2001] is the generic junction tree algorithm for DBNs, and the empirical complexity is $O(DT \cdot |Q|^{1.5D})$, where D is the number of levels in the hierarchy, and |Q| is the maximum number of distinct discrete values of any variable Q_t^d , $d=1,\ldots,D$.

 $[\]frac{1}{\text{More accurately, } O(DT \cdot |Q|^{\lceil 1.5D \rceil} 2^{\lceil 0.5D \rceil})}$

For simplicity, we use a generalized forward-backward algorithm for hidden state inference, and a generalized EM algorithm for parameter estimation based on the forward-backward iterations. The algorithms is outlined in section 3, and details can be found in [Xie et al., 2002a]. Note the complexity of this algorithm is $O(DT \cdot |Q|^{2D})$, with a similar running time as [Murphy and Paskin, 2001] for small D and modest Q.

3. Learning HHMM parameters with EM

In this section, we define notations to represent the states and parameter set of an HHMM, followed by a brief overview on deriving the EM algorithm for HHMMs. Details of the forward-backward algorithm for multi-level hidden state inference, and the EM update algorithms for parameter estimation are found in [Xie et al., 2002a]. The scope of the EM algorithm is the basic parameter estimation, we will assume that the size of the model is given, and the model is learned over a pre-defined feature set. These two assumptions are relaxed using the proposed model selection algorithms described in section 4, and feature selection criteria in section 5.

3.1 Representing an HHMM

Denote the maximum state-space size of any sub-HMM as N, we use the $bar\ notation$ (equation 1.1) to write the entire configuration of the hierarchical states from the top (level 1) to the bottom (level D) with a N-ary D-digit integer, with the lowest-level states at the least significant digit:

$$k^{(D)} = q_{1:D} = \overline{(q_1 q_2 \dots q_D)} = \sum_{i=1}^{D} q_i \cdot N^{D-i}$$
(1.1)

Here $1 \leq q_i \leq N; i = 1, \ldots, D$. We drop the superscript of k where there is no confusion, the whole parameter set Θ of an HHMM then consists of (1) Markov chain parameters λ^d in level d indexed by the state configuration $k^{(d-1)}$, i.e., transition probabilities A_k^d , prior probabilities π_k^d , and exiting probabilities from the current level e_k^d ; (2) emission parameters B that specifies the distribution of observations conditioned on the state configuration, i.e., the means μ_k and covariances σ_k when emission distributions are Gaussian.

$$\Theta = (\bigcup_{d=1}^{D} \{\lambda^d\}) \bigcup \{B\}$$

$$= \left(\bigcup_{d=1}^{D} \bigcup_{i=1}^{N^{d-1}} \{A_i^d, \pi_i^d, e_i^d\}\right) \bigcup \left(\bigcup_{i=1}^{N^D} \{\mu_i, \sigma_i\}\right)$$
(1.2)

3.2 Overview of the EM algorithm

Denote Θ the old parameter set, $\hat{\Theta}$ the new (updated) parameter set, then maximizing the data likelihood L is equivalent to iteratively maximizing the expected value of the complete-data log-likelihood function $\Omega(\cdot,\Theta)$ as in equation (1.3), for the observation sequence $X_{1:T}$ and the D-level hidden state sequence $Q_{1:T}$, according to the general EM presented in [Dempster et al., 1977]. Here we adopt the Matlab-like notation to write a temporal sequence of length T as $(\cdot)_{1:T}$, and its element at time t is simply $(\cdot)_t$.

$$\Omega(\hat{\Theta}, \Theta) = E[\log(P(Q_{1:T}, X_{1:T}|\hat{\Theta}))|X_{1:T}, \Theta]$$

$$= \sum_{Q_{1:T}} P(Q_{1:T}|X_{1:T}, \Theta) \log(P(Q_{1:T}, X_{1:T}|\hat{\Theta}))$$

$$= L^{-1} \sum_{Q_{1:T}} P(Q_{1:T}, X_{1:T}|\Theta) \log(P(Q_{1:T}, X_{1:T}|\hat{\Theta}))$$
(1.3)

Generally speaking, the "E" step evaluates this expectation based on the current parameter set Θ , and the "M" step finds the value of $\hat{\Theta}$ that maximizes this expectation. Special care must be taken in choosing a proper hidden state space for the "M" step of (1.4) to have a closed-form solution. Since all the unknowns lie inside the $\log(\cdot)$, it can be easily seen that if the complete-data probability $P(Q_{1:T}, X_{1:T}|\hat{\Theta})$ takes the form of product-of-unknown-parameters, we would get summation-of-individual-parameters in $\Omega(\hat{\Theta}, \Theta)$; hence, each unknown can be solved separately in maximization and close-form solution is possible.

4. Bayesian model adaptation

Parameter learning for HHMM using EM is known to converge to a local maxima of the data likelihood since EM is an hill-climbing algorithm, and it is also known that searching for a global maxima in the likelihood landscape is intractable. Moreover, this optimization for data likelihood is only carried out over a predefined model structure, and in order to enable the comparison and search over a set of model structures, we will need not only a new optimality criteria, but also an alternative search strategy since exhausting all model topologies is super-exponential in complexity.

In this work, we adopt randomized search strategies to address the intractability problem on the parameter and model structure space; and the optimality criteria is generalized to maximum posterior from maximum likelihood, thus incorporating *Bayesian* prior belief on the model structure. Specifically, we use Markov chain Monte Carlo(MCMC) method to maximize Bayesian information criteria (BIC) [Schwarz, 1978], and the motivation and basics structure of this algorithm are presented in the following subsections.

We are aware that alternatives for structure learning exist, such as the deterministic parameter trimming algorithm with entropy prior [Brand, 1999], which ensures the monotonic increasing of model priors throughout the trimming process. However, we would have to start with a sufficiently large model in order to apply this trimming algorithm, which is undesirable for computational complexity purposes and also impossible if we do not know a bound of the model complexity beforehand.

4.1 An overview of MCMC

MCMC is a class of algorithms that can solve high-dimensional optimization problems, and there has been much recent success in using this technique to solve the problem of Bayesian learning of statistical models [Andrieu et al., 2003]. In general, MCMC for Bayesian learning iterates between two steps: (1)The proposal step gives a new model sampled from certain proposal distributions, which depends on the current model and statistics of the data; (2)The decision step computes an acceptance probability α based on the fitness of the proposed new model using model posterior and proposal strategies, and then this proposal is accepted or rejected with probability α .

MCMC will converge to the global optimum in probability if certain constraints [Andrieu et al., 2003] are satisfied for the proposal distributions, yet the speed of convergence largely depends on the goodness of the proposals. In addition to parameters learning, model selection can also be addressed in the same framework with reverse-jump MCMC (RJ-MCMC) [Green, 1995], by constructing reversible moves between parameter spaces of different dimensions. In particular, [Andrieu et al., 2001] applied RJ-MCMC to the learning of radial basis function (RBF) neural networks by introducing birth-death and split-merge moves to the RBF kernels. This is similar to our case of learning variable number of Gaussians in the feature space that correspond to the emission probabilities.

In this work, we deployed a MCMC scheme to learn the optimal statespace of an HHMM model. We use a mixture of the EM and MCMC algorithms, where the model parameters are updated using EM, and model structure learning uses MCMC. We choose this hybrid algorithm in place of full Monte Carlo update of the parameter set and the model, since MCMC update of parameters will take much longer than EM, and the convergence behavior does not seem to suffer in practice.

4.2 MCMC for HHMM

Model adaptation for HHMM involves moves similar to [Andrieu et al., 2003] since many changes in the state space involve changing the number of Gaussian kernels that associates states in the lowest level with observations. We included four general types of movement in the statespace, as can be illustrated form the tree-structured representation of the HHMM in figure 1.1(a): (1)EM, regular parameter update without changing the state space size. (2)Split(d), to split a state at level d. This is done by randomly partitioning the direct children (when there are more than one) of a state at level d into two sets, assigning one set to its original parent, the other set to a newly generated parent state at level d; when split happens at the lowest level (i.e. d = D), we split the Gaussian kernel of the original observation probabilities by perturbing the mean. (3) Merge(d), to merge two states at level d into one, by collapsing their children into one set and decreasing the number of nodes at level d by one. (4) Swap(d), to swap the parents of two states at level d, whose parent nodes at level d-1 was not originally the same. This special new move is needed for HHMM, since its multi-level structure is non-homogeneous within the same size of overall state-space. Note we are not including birth/death moves for simplicity, since these moves can be reached with multiple moves of split/merge.

Model adaptation for HHMMs is choreographed as follows:

- 1 Initialize the model Θ_0 from data.
- 2 At iteration i, Based on the current model Θ_i , compute a probability profile $P_{\Theta_i} = [p_{em}, p_{sp}(1:D), p_{me}(1:D), p_{sw}(1:D)]$ according to equations (1.A.1)-(1.A.4), and then propose a move among the types $\{EM, Split(d), Merge(d), Swap(d)|d=1,\ldots,D\}$
- 3 Update the model structure and the parameter set by appropriate action on selected states and their children states, as described in the appendix;
- 4 Evaluate the acceptance ratio r_i for different types of moves according to equations (1.A.7)–(1.A.11) in the appendix, this ratio takes into account model posterior, computed with BIC (equa-

tion 1.5), and alignment terms that compensates for the fact that the spaces we are evaluating the ratio between are of unequal sizes. Denote the acceptance probability $\alpha_i = min\{1, r_i\}$, we then sample $u \sim U(0, 1)$, and accept the this move if $u \leq \alpha_i$, reject otherwise.

5 Stop if converged, otherwise goto step 2

BIC [Schwarz, 1978] is a measure of *a posteriori* model fitness, it is the major factor that determines whether or not a proposed move is accepted.

$$BIC = \log(P(x|\Theta)) \cdot \lambda - \frac{1}{2}|\Theta|\log(T)$$
 (1.5)

Intuitively, BIC is a trade-off between data likelihood $P(X|\Theta)$ and model complexity $|\Theta| \cdot \log(T)$ with weighting factor λ . Larger models are penalized by the number of free parameters in the model $|\Theta|$; yet the influence of the model penalty decreases as the amount of training data T increases, since $\log(T)$ grows slower than O(T). We empirically choose the weighting factor λ as 1/16 in the simulations of this section as well as those in section 5, in order for the change in data likelihood and that in model prior to be numerically comparable over one iteration.

5. Feature selection for unsupervised learning

Feature extraction schemes for audio-visual streams abound, and we are usually left with a large pool of diverse features without knowing which ones are actually relevant to the important events and structures in the data sequences. A few features can be selected manually if adequate domain knowledge exists. Yet very often, such knowledge is not available in new domains, or the connection between high-level structures and low-level features is not obvious. In general, the task of feature selection is divided into two aspects - eliminating *irrelevant* features and *redundant* ones. Irrelevant features usually disturb the classifier and degrade classification accuracy, while redundant features add to computational cost without bringing in new information. Furthermore, for unsupervised structure discovery, different subsets of features may relate to different events, and thus the events should be described with separate models rather than being modelled jointly.

Hence, the scope of our problem is to select relevant and compact feature subset that fits the HHMM model assumption in unsupervised learning over temporally correlated data streams.

5.1 The feature selection algorithm

Denote the feature pool as $F = \{f_1, \ldots, f_D\}$, the data sequence as $X_F = X_F^{1:T}$, then the feature vector at time t is X_F^t . The feature selection algorithm proceeds through the following steps, as illustrated in figure 1.2:

- 1 (Let i=1 to start with) At the i-th round, produce a reference set $\tilde{F}_i \subseteq F$ at random, learn HHMM $\tilde{\Theta}_i$ on \tilde{F}_i with model adaptation, perform Viterbi decoding of $X_{\tilde{F}_i}$, and obtain the reference state-sequence $\tilde{Q}_i = \tilde{Q}_{\tilde{F}_i}^{1:T}$.
- 2 For each feature $f_d \in F \setminus \tilde{F}_i$, learn HHMM Θ_d , get the Viterbi state sequence Q_d , then compute the information gain (sec. 5.2) of each feature on the Q_d with respect to the reference partition \tilde{Q}_i . We then find the subset $\hat{F}_i \subseteq (F \setminus \tilde{F}_i)$ with significantly large information gain to form the consistent feature group as union the reference set and the relevance set: $\bar{F}_i \stackrel{\triangle}{=} \tilde{F}_i \cup \hat{F}_i$.
- 3 Use Markov blanket filtering in sec. 5.3, eliminate redundant features within the set \bar{F}_i whose Markov blanket exists. We are then left with a relevant and compact feature subset $F_i \subseteq \bar{F}_i$. Learn HHMM Θ_i again with model adaptation on X_{F_i} .
- 4 Eliminate the previous candidate set by setting $F = F \setminus \bar{F}_i$; go back to step 1 with i = i + 1 if F is non-empty.
- 5 For each feature-model combination $\{F_i, \Theta_i\}_i$, evaluate their *fitness* using the normalized BIC criteria in sec. 5.4, rank the feature subsets and interpret the meanings of the resulting clusters.

After the feature-model combinations are generated automatically, a human operator can look at the structures marked by these models, and

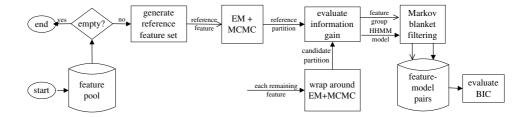


Figure 1.2. Feature selection algorithm overview

then come to a decision on whether a feature-model combination shall be kept based on the meaningful-ness of the resulting structures, and the BIC criteria.

5.2 Evaluating information gain

Step 1 in section 5.1 produces a reference labelling of the data sequence induced by the classifier learned over the reference feature set. We want to find features that are *relevant* to this reference. One suitable measure to quantify the the degree of *agreement* in each feature to the reference labelling, as used in [Xing and Karp, 2001], is the mutual information [Cover and Thomas, 1991], or the *information gain* achieved by the new partition induced with the candidate features over the reference partition.

A classifier Θ_F learned over a feature set F generates a partition, i.e., a label sequence Q_F , on the observations X_F , when there are at most N possible labels, we denote the label sequence as integers $Q_F^t \in \{1,\ldots,N\}$. We compute the probability of each label using the empirical portion, by counting the samples that bear label i over time $t=1,\ldots,T(\text{eq. }1.6)$. Compute similarly the conditional probability of the reference labels \tilde{Q}_i for the i-th iteration round given the new partition Q_f induced by a feature f (eq.1.7), by counting over pairs of labels over time t. Then the information gain of feature f with respect to \tilde{Q}_i is defined as the mutual information between \tilde{Q}_i and $Q_f(\text{eq. }1.8)$.

$$P_{Q_f}(i) = \frac{|\{t|Q_f^t = i, t = 1, \dots, T\}|}{T};$$
 (1.6)

$$P_{\tilde{Q}_i|Q_f}(i \mid j) = \frac{|\{t \mid (\tilde{Q}_i^t, Q_f^t) = (i, j), t = 1, \dots, T\}|}{|\{t \mid Q_f^t = j, t = 1, \dots, T\}|};$$
(1.7)

$$I(Q_f; \tilde{Q}_i) = H(P_{\tilde{Q}_i}) - \sum_j P_{Q_f} \cdot H(P_{\tilde{Q}_i|Q_f=j})$$
where $i, j = 1, \dots, N$ (1.8)

Here $H(\cdot)$ is the entropy function. Intuitively, a larger information gain for candidate feature f suggests that the f-induced partition Q_f is more consistent with the reference partition \tilde{Q}_i . After computing the information gain $I(Q_f; \tilde{Q}_i)$ for each remaining feature $f_d \in F \setminus \tilde{F}_i$, we perform hierarchical agglomerative clustering on the information gain vector using a dendrogram [Jain et al., 1999], look at the top-most link that partitions all the features into two clusters, and pick features that

lies in the upper cluster as the set with satisfactory consistency with the reference feature set.

5.3 Finding a Markov Blanket

After wrapping information gain criteria around classifiers build over all feature candidates (step 2 in section 5.1), we are left with a subset of features with consistency yet possible redundancy. The approach for identifying redundant features naturally relates to the conditional dependencies among the features. For this purpose, we need the notion of a Markov blanket [Koller and Sahami, 1996].

Definition Let f be a feature subset, M_f be a set of random variables that does not contain f, we say M_f is the Markov blanket of f, if f is conditionally independent of all variables in $\{F \cup C\} \setminus \{M_f \cup f\}$ given M_f . [Koller and Sahami, 1996]

Computationally, a feature f is redundant if the partition C of the data set is independent to f given its Markov Blanket F_M . In prior work [Koller and Sahami, 1996; Xing and Karp, 2001], the Markov blanket is identified with the equivalent condition that the posterior probability distribution of the class given the feature set $\{M_f \cup f\}$ should be the same as that conditioned on the Markov blanket M_f only. i.e.,

$$\Delta_f = D(P(C|M_f \cup f) || P(C|M_f)) = 0$$
 (1.9)

where $D(P||Q) = \Sigma_x P(x) \log(P(x)/Q(x))$ is the Kullback-Leibler distance [Cover and Thomas, 1991] between two probability mass functions P(x) and Q(x).

For unsupervised learning over a temporal stream, however, this criteria cannot be readily employed. This is because (1) The posterior distribution of a class depends not only on the current data sample but also on adjacent samples. (2) We would have to condition the class label posterior over all dependent feature samples, and such conditioning quickly makes the estimation of the posterior intractable as the number of conditioned samples grows. (3) We will not have enough data to estimate these high-dimensional distributions by counting over feature-class tuples since the dimensionality is high. We therefore use an alternative necessary condition that the optimum state-sequence $C_{1:T}$ should not change conditioned on observing $M_f \cup f$ or M_f only.

Koller and Sahami have also proved that sequentially removing feature one at a time with its Markov blanket identified will not cause divergence of the resulting set, since if we eliminate feature f and keep its Markov blanket M_f , f remains unnecessary in later stages when more features are eliminated. Additionally, as few if any features will have a Markov

Blanket of limited size in practice, we sequentially remove features that induces the least change in the state sequence given the change is small enough (< 5%). Note this step is a filtering step in our HHMM learning setting, since we do not need to retrain the HHMMs for each candidate feature f and its Markov blanket M_f . Given the HHMM trained over the set $f \cup M_f$, the state sequence Q_{M_f} decoded with the observation sequences in M_f only, is compared with the state sequence $Q_{f \cup M_f}$ decoded using the whole observation sequence in $f \cup M_f$. If the difference between Q_{M_f} and $Q_{f \cup M_f}$ is small enough, then f is removed since M_f is found to be a Markov blanket of f.

5.4 Normalized BIC

Iterating over section 5.2 and section 5.3 results in disjoint small subsets of features $\{F_i\}$ that are compact and consistent with each other. The HHMM models $\{\Theta_i\}$ learned over these subsets are best-effort fits on the features, yet the $\{\Theta_i\}$ s may not fit the multi-level Markov assumptions in section 1.2.

There are two criteria proposed in prior work [Dy and Brodley, 2000], scatter separability and maximum likelihood (ML). Note the former is not suitable to temporal data since multi-dimensional Euclidean distance does not take into account temporal dependency, and it is non-trivial to define another proper distance measure for temporal data; while the latter is also known [Dy and Brodley, 2000] to be biased against higher-dimensional feature sets. We use a normalized BIC criteria(eq. 1.10) as the alternative to ML, which trades off normalized data likelihood \tilde{L} with model complexity $|\Theta|$. Note the former has weighting factor λ in practice; the latter is modulated by the total number of samples $\log(T)$; and \tilde{L} for HHMM is computed in the same forward-backward iterations, except all the emission probabilities P(X|Q) are replaced with $P'_{X,Q} = P(X|Q)^{1/D}$, i.e., normalized with respect to data dimension D, under the naive-Bayes assumption that features are independent given the hidden states.

$$\widetilde{BIC} = \tilde{L} \cdot \lambda - \frac{1}{2} |\Theta| \log(T)$$
 (1.10)

Initialization and convergence issues exist in the iterative partitioning of the feature pool. The strategy for producing the random reference set \tilde{F}_i in step (1) affects the result of feature partition, as even producing the same \tilde{F}_i in a different sequence may result in different final partitions. Moreover, the expressiveness of the resulting structures is also affected by the reference set. If the dimension of \tilde{F}_i is too low, for example, the

algorithm tends to produce many small feature groups where features in the same group mostly agree with each other, and the learned model would not be able to identify potential complex structures that must be identified with features carrying complementary information, such as features from different modalities (audio and video). On the other hand, if \tilde{F}_i is of very high dimension, then the information gain criteria will give a large feature group around \tilde{F}_i , thus mixing different event streams that would better be modelled separately, such as the activity of pedestrians and vehicles in a street surveillance video.

6. Experiments and Results

In this section, we report the tests of the proposed methods in automatically finding salient events, learning model structures, and identifying informative feature set in soccer and baseball videos. We have also experimented with variations in HHMM transition topology and found that the additional hierarchical structure imposed by HHMM over an ordinary HMM introduces more modelling power on our test domain.

Sports videos represent an interesting domain for testing the proposed techniques in automatic structure discovery. Two main factors contribute to this match in the video domain and the statistical technique: the distinct set of semantics in one sport domain exhibit strong correlations with audio-visual features; the well-established rules of games and production syntax in sports video programs poses strong temporal transition constraints. For example, in soccer videos, plays and breaks are recurrent events covering the entire time axis of the video data. In baseball videos, transitions among different perceptually distinctive midlevel events, such as pitching, batting, running, indicate the semantics of the game.

Clip Name	Sport	Length	Resolution	Frame rate	Source
Korea	Soccer	25'00"	320×240	29.97	MPEG-7
Spain	Soccer	15'00"	352×288	25	MPEG-7
NY-AZ	Baseball	32'15"	320×240	29.97	TV program

Table 1.1. Sports video clips used in the experiment.

All our test videos are in MPEG-1 format, their profiles are listed in table 1.1. For soccer videos, we have compared with our previous work using supervised methods on the same video streams [Xie et al., 2002b]. The evaluation basis for the structure discovery algorithms are two semantic events *play* and *break*, defined according to the rules of soccer game. These two events are dense since they cover the whole time

scale of the video, and distinguishing break from play will be useful for efficient browsing and summarization, since break takes up about 40% of the screen time, and viewers may browse through the game play by play, skipping all the breaks in between, or randomly access the break segments to find player responses or game announcements. For baseball videos, we conducted the learning without having labelled ground truth or manually identified features a priori, and an human observer(the first author) reports observations on the selected feature sets and the resulting structures afterwards. This is analogous to the actual application of structure discovery to an unknown domain, where evaluation and interpretation of the result is done after automatic discovery algorithms are applied.

It is difficult to define general evaluation criteria for automatic structure discovery results that are applicable across different domains, this is especially the case when domain-specific semantic labels are of interest. This difficulty lies in the gap between computational optimization and semantic meanings: the results of unsupervised learning are optimized with measures of statistical fitness, yet the link from statistical fitness to semantics needs a match between general domain characteristics and the computational assumptions imposed in the model. Despite the difficulty, our results have shown support for constrained domains such as sports. Effective statistic models built over statistically optimized feature sets have good correspondence with semantic events in the selected domain.

6.1 Parameter and structure learning

We first test the automatic model learning algorithms with a fixed feature set manually selected based on heuristics. The selected features, dominant color ratio and motion intensity, have been found effective in detecting soccer events in our prior works [Xu et al., 2001; Xie et al., 2002b]. Such features are uniformly sampled from the video stream every 0.1 second. Here we compare the learning accuracy of four different learning schemes against the ground truth.

1 Supervised HMM: This is developed in our prior work in [Xie et al., 2002b]. One HMM per semantic event (i.e., play and break) is trained on manually chunks. For test video data with unknown event boundaries, the videos are first chopped into 3-second segments, where the data likelihood of each segment is evaluated with each of the trained HMMs. The final event boundaries are refined with a dynamic programming step taking into account the model likelihoods, the transition likelihoods between events, and the probability distribution of event durations.

- 2 Supervised HHMM: Individual HMMs at the bottom level of the hierarchy are learned separately, essentially using the models trained in scheme 1; across-level and top level transition statistics are also obtained from segmented data; then, segmentation is obtained by decoding the Viterbi path from the hierarchical model on the entire video stream.
- 3 Unsupervised HHMM without model adaptation: An HHMM is initialized with known size of state-space and random parameters; the EM algorithm is used to learn the model parameters; and segmentation is obtained from the Viterbi path of the final model.
- 4 Unsupervised HHMM with model adaptation: An HHMM is initialized with arbitrary size of state-space and random parameters; the EM and RJ-MCMC algorithms are used to learn the size and parameters of the model; state sequence is obtained from the converged model with optimal size. Here we will report results separately for (a) model adaptation in the lowest level of HHMM only, and (b) full model adaptation across different levels as described in section 4.

For supervised schemes 1 and 2, K-means clustering and Gaussian mixture fitting is used to randomly initialize the HMMs. For unsupervised schemes 3 and 4, as well as all full HHMM learning schemes in the sections that follow, the initial emission probabilities of the initial bottom-level HMMs are obtained with K-means and Gaussian fitting; then, the multi-level Markov chain parameters are estimated using a dynamic programming technique that groups the states into different levels by maximizing the number of within-level transitions, while minimizing inter-level transitions among the Gaussians. For schemes 1-3, the model size is set to six bottom-level states per event, corresponding to the optimal model size that schemes 4a converges to, i.e., six to eight bottom-level states per event. We run each algorithm for 15 times with random start and compute the per-sample accuracy against manual labels. The median and semi-interquartile range ² across multiple rounds are listed in table 1.2.

Results showed that the performance of the unsupervised learning schemes are comparable to the supervised learning, and sometimes it achieved even slightly better accuracy than the supervised learning counterpart. This is quite surprising since the unsupervised learning of HH-

²Semi-interquartile as a measure of the spread of the data, is defined as half of the distance between the 75th and 25th percentile, it is more robust to outliers than standard deviation.

Learning	Supervised?	Model	Adaptation?		Accuracy	
Scheme		type	Bottom-level	High-levels	Median	SIQ
(1)	Y	HMM	N	N	75.5%	1.8%
(2)	Y	HHMM	N	N	75.0%	2.0%
(3)	N	HHMM	N	N	75.0%	1.2%
(4a)	N	HHMM	N	Y	75.7%	1.1%
(4b)	N	HHMM	Y	Y	75.2%	1.3%

Table 1.2. Evaluation of learning schemes (1)-(4) against ground truth using on clip Korea

MMs is not tuned to the particular ground-truth. The result maintain a consistent accuracy, as indicated by the low semi-interquartile range. Also note the comparison basis using supervised learning is actually conservative since (1) unlike [Xie et al., 2002b], the HMMs are learning and evaluated on the same video clip and results reported for schemes 1 and 2 are actually training accuracies; (2) the models without structure adaptation are assigned the *a posteriori* optimal model size.

For the HHMM with full model adaptation (scheme 4b), the algorithm converges to two to four high-level states, and the evaluation is done by assigning each resulting cluster to the majority ground-truth label it corresponds to. We have observed that the resulting accuracy is still in the same range without knowing how many interesting structures there is to start with. The reason for this performance match lies in the fact that the *additional* high level structures are actually a sub-cluster of play or break, they are generally of three to five states each, and two sub-clusters correspond to one larger, true cluster of play or break (refer to a three-cluster example in section 6.2).

6.2 With feature selection

Based on the good performance of the model parameter and structure learning algorithm, we test the performance of the automatic feature selection method that iteratively *wraps* around, and *filters* (section 5). We use the two test clips, Korea and Spain as profiled in table 1.1. A nine-dimensional feature vector sampled at every 0.1 seconds are taken as the initial feature pool, including:

Dominant Color Ratio (DCR), Motion Intensity (MI), the least-square estimates of camera translation (MX, MY), and five audio features - Volume, Spectral roll-off (SR), Low-band energy (LE), High-band energy (HE), and Zero-crossing rate (ZCR).

We run the feature selection method plus model learning algorithm on each video stream for five times, with one or two-dimensional feature set as the as initial reference set in each iteration. After eliminating degenerate cases that only consist of one feature in the resulting set, we evaluate the feature-model pair that has the largest *Normalized BIC* value as described in section 5.4.

For clip *Spain*, the selected feature set is {DCR, Volume} The model converges to two high-level states in the HHMM, each with five lowerlevel children states. Evaluation against the play/break labels showed a 74.8% accuracy. For clip *Korea*, the final selected feature set is {DCR, MX, with three high-level states and {7, 3, 4} children states respectively. If we assign each of the three clusters to the semantic event that it agrees with for the most amount of times (which would be {play, break, break} respectively), per-sample accuracy would be 74.5%. The automatic selection of DCR and MX as the most relevant features actually confirm the two features DCR and MI, manually chosen in our prior work [Xie et al., 2002b; Xu et al., 2001]. MX is a feature that approximates the horizontal camera panning motion, which is the most dominant factor contributing to the overall motion intensity (MI) in soccer video, as the camera needs to track the ball movement in wide angle shorts, and wide angle shots are one major type of shot that is used to reveal overall game status [Xu et al., 2001].

The accuracies are comparable to their counterpart (scheme 4) in section 6.1 without varying the feature set (75%). Yet the small discrepancy may due to (1) Variability in RJ-MCMC (section 4), for which convergence diagnostic is still an active area of research [Andrieu et al., 2003]; (2) Possible inherent bias may exist in the normalized BIC criteria (equation 1.10), as we will need ways to further calibrate the criteria.

6.3 Testing on a different domain

We have also conducted a preliminary study on the baseball video clip described in table 1.1. The same 9-dimensional features pool as in section 6.2 are extracted from the stream also at 0.1 second per sample. The learning of models is carried out without having labelled ground truth or manually identified features a priori. Observations are reported based on the selected feature sets and the resulting structures of the test results. This is a standard process of applying structure discovery to an unknown domain, where automatic algorithms serve as a pre-filtering step, and evaluation and interpretation of the result can only be done afterwards.

HHMM learning with full model adaptation and feature selection is conducted, resulting in three consistent compact feature groups: (a) HE, LE, ZCR; (b) DCR, MX; (c) Volume, SR. It is interesting to see audio features falls into two separate groups, and the visual features are also in a individual group.

The BIC score for the second group, dominant color ratio and horizontal camera pan, is significantly higher than that of the other two. The HHMM model in (b) has two higher-level states, each has six and seven children states at the bottom level, respectively. Moreover, the resulting segments from the model learned with this feature set have consistent perceptual properties, with one cluster of segments mostly corresponding to pitching shot and other field shots when the game is in play, while the other cluster contains most of the cutaways shots, score boards and game breaks, respectively. It is not surprising that this result agrees with the intuition that the status of a game can mainly be inferred from visual information.

6.4 Comparing to HHMM with simplifying constraints

In order to investigate the *expressiveness* of the multi-level model structure, we compare unsupervised structure discovery performances of the HHMM with a similar model with constrains in the transitions each node can make.

The two model topologies being simulated are visualized in figure 1.3:

- (a) The simplified HHMM where each bottom-level sub-HMM is a left-to-right model with skips, and cross level entering/exiting can only happen at the first/last node, respectively. Note the right-most states serving as the single exit point from the bottom level eliminates the need for a special *exiting* state.
- (b) The fully connected general 2-level HHMM model used in scheme 3, section 6.1, a special case of the HHMM in figure 1.1). Note the dummy *exiting* cannot be omitted in this case.

Topology (a) is of interest because the left-to-right and single entry/exit point constraints enables the learning the model with the algorithms designed for ordinary HMMs by *collapsing* this model to an ordinary HMM. The *collapsing* can be done because unlike the general HHMM case 2, there is no ambiguity in whether or not a cross-level has happened in the original model given the last state and the current state in the collapsed model, or equivalently, the *flattened* HMM transition matrix can be uniquely factored back to recover the multi-

level transition structure. Note the trade-off here for model generality is that parameter estimation of the flattened HMMs is of complexity $O(T|Q|^{2D})$, while HHMMs will need $O(DT|Q|^{2D})$, as analyzed in section 2.2. With the total number of levels D typically a fixed small constant, this difference does not influence the scalability of the model to long sequences.

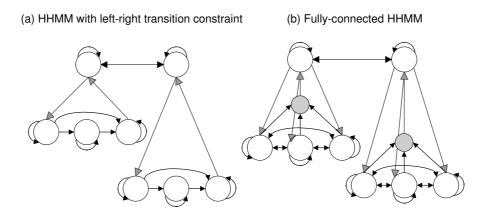


Figure 1.3. Comparison with HHMM with left-to-right transition constraints. Only 3 bottom-level states are drawn for the readability of this graph, models with 6-state sub-HMMs are simulated in the experiments.

Topology (a) also contains models in two prior work as special cases: [Clarkson and Pentland, 1999] uses a left-to-right model without skip, and single entry/exit states; [Naphade and Huang, 2002] uses a left-to-right model without skip, single entry/exit states with one single high-level state, i.e. the probability of going to each sub-HMM is independent of which sub-HMM the model just came from, thus eliminating one more parameter from the model than [Clarkson and Pentland, 1999]. Both of the prior cases are learned with HMM learning algorithms.

The learning algorithm is tested on the soccer video clip *Korea*. It performs parameter estimation with a fixed model structure of six states at the bottom level and two states at the top level, over the pre-defined features set of DCR and MI (section 6.1). Results showed that over 5 runs of both algorithms, the average accuracy of the constrained model is 2.3% lower than that of the fully connected model.

This result shows that adopting a fully connected model with multilevel control structures indeed brings in extra modelling power for the chosen domain of soccer videos.

7. Conclusion

In this paper we proposed algorithms for unsupervised discovery of structure from video sequences. We model the class of dense, stochastic structures in video using hierarchical hidden Markov models, the models parameters and model structure are learning using EM and Monte Carlo sampling techniques, and informative feature subsets are automatically selected from a large feature pool using an iterative filter-wrapper algorithm. When evaluated on TV soccer clips against manually labelled ground truth, we achieved comparable results as supervised learning counterpart; when evaluated on baseball clips, the algorithm automatically selects two visual features, which agrees with our intuition that the status of a baseball game can be inferred from visual information only.

It is encouraging that in constrained domains such as sports, effective statistic models built over statistically optimized feature sets without human supervision have good correspondence with semantic events. We believe this success lends major credit to the correct choice in general model assumptions and the selected test domain that matches this assumption. This unsupervised structure discovery framework leaves much room for generalizations and applications to many diverse domains, and it also raises further theoretical issues that will enrich this framework if successfully addressed: modelling sparse events in domains such as surveillance videos; online model update using new data; novelty detection; automatic pattern association across multiple streams; a hierarchical model that automatically adapts to different temporal granularity; etc.

Appendix

Proposal probabilities for model adaptation.

$$p_{sp}(k,d) = c^* \cdot \min\{1, \rho/(k+1)\};$$

$$p_{me}(k,d) = c^* \cdot \min\{1, (k-1)/\rho\};$$

$$(1.A.1)$$

$$p_{sw}(k,d) = c^*; (1.A.3)$$

$$d=1,\ldots,D;$$

$$d = 1, ..., D;$$

$$p_{em}(k) = 1 - \sum_{d=1}^{D} [p_{sp}(k, d) + p_{me}(k, d) + p_{sw}(k, d)]. \qquad (1.A.4)$$

Here c^* is a simulation parameter, and k is the current number of states. ρ is the hyper-parameter for the truncated Poisson prior of the number of states [Andrieu et al., 2003], i.e., ρ would be the expected mean of the number of states if the maximum state size is allowed to be $+\infty$, and the scaling factor that multiplies c^* modulates the proposal probability using the resulting state-space size $k \pm 1$ and ρ .

Computing different moves in RJ-MCMC. EM is one regular hill-climbing iteration as described in section 3; once a move type other than EM is selected, one (or two) states at a certain level are selected at random for swap/split/merge, and the parameters are modified accordingly:

- Swap the association of two states: Choose two states from the same level, each of which belongs to a different higher-level state; swap their higher-level association.
- Split a state: Choose a state at random. The split strategy differs when this state is at different position in the hierarchy:
 - When this is a state at the lowest level (d = D), perturb the mean of its associated Gaussian observation distribution as follows

$$\mu_1 = \mu_0 + u_s \eta
\mu_2 = \mu_0 - u_s \eta$$
(1.A.5)

where $u_s \sim U[0,1]$, and η is a simulation parameter that ensures reversibility between split moves and merge moves.

- When this is a state at $d=1,\ldots,D-1$ with more than one children states, split its children into two disjoint sets at random, generate a new *sibling* state at level d associated with the same parent as the selected state. Update the corresponding multi-level Markov chain parameters accordingly.
- Merge two states:

Select two *sibling* states at level d, merge the observation probabilities or the corresponding *child-HHMM* of these two states, depending on which level they are located in the original HHMM:

– When d=D, merge the Gaussian observation probabilities by making the new mean as the average of the two.

$$\mu_0 = \frac{\mu_1 + \mu_2}{2}, \quad \text{if } |\mu_1 - \mu_2| \le 2\eta$$
 (1.A.6)

here η is the same simulation parameter as in .

- When $d=1,\ldots,D-1$, merge the two states by making all the children of these two states the children of the merged state, and modify the multi-level transition probabilities accordingly.

The acceptance ratio for different moves in RJ-MCMC. The acceptance ratio for Swap simplifies into the posterior ratio since the dimension of the space does not change. Denote Θ as the old model and $\hat{\Theta}$ as the new model:

$$r \stackrel{\triangle}{=} (\text{posterior ratio}) = \frac{P(x|\Theta)}{P(x|\Theta)} = \frac{exp(\widehat{BIC})}{exp(BIC)}$$
 (1.A.7)

When moves are proposed to a parameter space with different dimension, such as split or merge, we will need two additional terms in evaluating the acceptance ratio [Green, 1995]: (1) a proposal ratio term to compensate for the probability that the current proposal is actually reached to ensure detailed balance; (2) a Jacobian

REFERENCES 27

term is used to align the two spaces. As shown in equations (1.A.8)-(1.A.11).

$$r_k \stackrel{\triangle}{=} \text{(posterior ratio)} \cdot \text{(proposal ratio)} \cdot \text{(Jacobian)}$$
 (1.A.8)

$$r_{split} = \frac{P(k+1,\Theta_{k+1}|x)}{P(k,\Theta_{k}|x)} \cdot \frac{p_{me}(k+1)/(k+1)}{p(u_{s})p_{sp}(k)/k} \cdot J$$
 (1.A.9)

$$r_{k} \stackrel{\triangle}{=} \text{ (posterior ratio)} \cdot \text{ (proposal ratio)} \cdot \text{ (Jacobian)} \qquad (1.A.8)$$

$$r_{split} = \frac{P(k+1,\Theta_{k+1}|x)}{P(k,\Theta_{k}|x)} \cdot \frac{p_{me}(k+1)/(k+1)}{p(u_{s})p_{sp}(k)/k} \cdot J \qquad (1.A.9)$$

$$r_{merge} = \frac{P(k,\Theta_{k}|x)}{P(k+1,\Theta_{k+1}|x)} \cdot \frac{p(u_{s})p_{sp}(k-1)/(k-1)}{p_{me}(k)/k} \cdot J^{-1} \quad (1.A.10)$$

$$J = \left| \frac{\partial(\mu_{1},\mu_{2})}{\partial(\mu_{1},\mu_{2})} \right| = \left| \begin{array}{c} 1 & \eta \\ \end{array} \right| = 2n \qquad (1.A.11)$$

$$J = \left| \frac{\partial(\mu_1, \mu_2)}{\partial(\mu_0, u_s)} \right| = \left| \begin{array}{cc} 1 & \eta \\ 1 & -\eta \end{array} \right| = 2\eta \tag{1.A.11}$$

Here $p_{sp}(k)$ and $p_{ms}(k)$ refers to the proposal probabilities as in equations (1.A.1) and (1.A.2), with the extra variable d omitted since split or merge moves do not involve any change across levels.

References

- Andrieu, C., de Freitas, N., and Doucet, A. (2001). Robust full bayesian learning for radial basis networks. Neural Computation, 13:2359–2407.
- Andrieu, C., de Freitas, N., Doucet, A., and Jordan, M. I. (2003). An introduction to MCMC for machine learning. Machine Learning, special issue on MCMC for Machine Learning.
- Brand, M. (1999). Structure learning in conditional probability models via an entropic prior and parameter extinction. Neural Computation, 11(5):1155–1182.
- Clarkson, B. and Pentland, A. (1999). Unsupervised clustering of ambulatory audio and video. In International Conference on Acoustic, Speech and Signal Processing (ICASSP).
- Cover, T. M. and Thomas, J. A. (1991). Elements of Information Theory. Wiley, New York.
- Dempster, A. P., Laird, N. M., and Rubin, D. B. (1977). Maximum liklihood from incomplete data via the EM algorithm. Journal of the Royal Statistical Society B, 39:1–38.
- Doucet, A. and Andrieu, C. (2001). Iterative algorithms for optimal state estimation of jump Markov linear systems. IEEE Transactions of Signal Processing, 49:1216–1227.
- Dy, J. G. and Brodley, C. E. (2000). Feature subset selection and order identification for unsupervised learning. In Proc. 17th International Conf. on Machine Learning, pages 247–254. Morgan Kaufmann, San Francisco, CA.
- Fine, S., Singer, Y., and Tishby, N. (1998). The hierarchical hidden Markov model: Analysis and applications. Machine Learning, 32(1):41–
- Green, P. J. (1995). Reversible jump Markov chain Monte Carlo computation and Bayesian model determination. Biometrika, 82:711–732.

- Hu, M., Ingram, C., Sirski, M., Pal, C., Swamy, S., and Patten, C. (2000).
 A hierarchical HMM implementation for vertebrate gene splice site prediction. Technical report, Dept. of Computer Science, University of Waterloo.
- Ivanov, Y. A. and Bobick, A. F. (2000). Recognition of visual activities and interactions by stochastic parsing. *IEEE Transaction of Pattern Recognition and Machines Intelligence*, 22(8):852–872.
- Iyengar, A., Squillante, M. S., and Zhang, L. (1999). Analysis and characterization of large-scale web server access patterns and performance. World Wide Web, 2(1-2):85–100.
- Jain, A. K., Murty, M. N., and Flynn, P. J. (1999). Data clustering: a review. *ACM Computing Surveys*, 31(3):264–323.
- Koller, D. and Sahami, M. (1996). Toward optimal feature selection. In *International Conference on Machine Learning*, pages 284–292.
- Lawrence, C. E., Altschul, S. F., Boguski, M. S., Liu, J. S., Neuwald, A. F., and Wootton, J. C. (October 1993). Detecting subtle sequence signals: a Gibbs sampling strategy for multiple alignment. *Science*, 8(262):208–14.
- Murphy, K. (2001). Representing and learning hierarchical structure in sequential data.
- Murphy, K. and Paskin, M. (2001). Linear time inference in hierarchical HMMs. In *Proceedings of Neural Information Processing Systems*, Vancouver, Canada.
- Naphade, M. and Huang, T. (2002). Discovering recurrent events in video using unsupervised methods. In *Proc. Intl. Conf. Image Processing*, Rochester, NY.
- Rabiner, L. R. (1989). A tutorial on hidden Markov models and selected applications in speech recognition. *Proceedings of the IEEE*, 77(2):257–285.
- Sahouria, E. and Zakhor, A. (1999). Content anlaysis of video using principal components. *IEEE Transactions on Circuits and Systems for Video Technology*, 9(9):1290–1298.
- Schwarz, G. (1978). Estimating the dimension of a model. *The Annals of Statistics*, 7:461–464.
- The HTK Team (2000). Hidden Markov model toolkit (HTK3). http://htk.eng.cam.ac.uk/.
- Wang, Y., Liu, Z., and Huang, J. (2000). Multimedia content analysis using both audio and visual clues. *IEEE Signal Processing Magazine*, 17(6):12–36.
- Xie, L., Chang, S.-F., Divakaran, A., and Sun, H. (2002a). Learning hierarchical hidden Markov models for video structure discovery. Technical Report ADVENT-2002-006, Dept. Electrical Engineering, Columbia Univ., http://www.ee.columbia.edu/~xlx/research/.

REFERENCES 29

Xie, L., Chang, S.-F., Divakaran, A., and Sun, H. (2002b). Structure analysis of soccer video with hidden Markov models. In *Proc. Interational Conference on Acoustic, Speech and Signal Processing (ICASSP)*, Orlando, FL.

- Xing, E. P. and Karp, R. M. (2001). Cliff: Clustering of high-dimensional microarray data via iterative feature filtering using normalized cuts. In *Proceedings of the Ninth International Conference on Intelligence Systems for Molecular Biology (ISMB)*, pages 1–9.
- Xu, P., Xie, L., Chang, S.-F., Divakaran, A., Vetro, A., and Sun, H. (2001). Algorithms and systems for segmentation and structure analysis in soccer video. In *Proc. IEEE International Conference on Multimedia and Expo (ICME)*, Tokyo, Japan.
- Yeung, M. and Yeo, B.-L. (1996). Time-constrained clustering for segmentation of video into story units. In *International Conference on Pattern Recognition (ICPR)*, Vienna, Austria.